

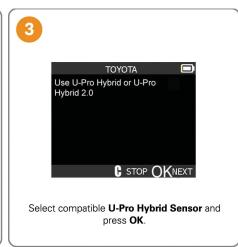
HOW TO PROGRAM: CREATE NEW TPMS Sensor ID using the PREM-H47 TPMS Scan Tool

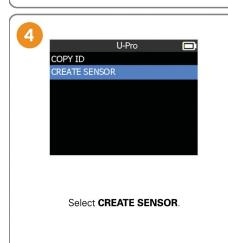


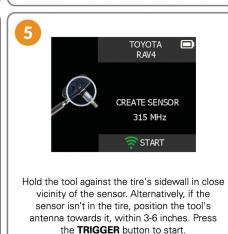


From the main menu, select **PROGRAM** SENSOR and press OK.

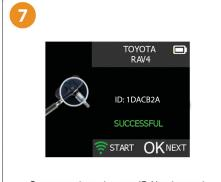












Once complete, the new ID Number and SUCCESSFUL will be displayed. Press OK to finish.





*The information contained herein is accurate and reliable as of the date of publication; however, we do not assume any liability whatsoever for the accuracy and completeness of the above information.